



Carevive Reports

Overview

Table of Contents

Patient Report Outcomes (EPRO) Reports	2
Pre-Defined Measure Specific Reports	2
All Measures	
Patient Monitoring Reports	4
ePRO Survey Compliance Report	4
PROmpt® Patient Engagement Report	
Alerts Report	б
Care Plan Delivery Reports	7
Survivorship Care Planning Reports	
Survivorship Care Plan Finalized Report	
Upcoming Survivorship Care Plan Report	8
Treatment Care Planning Reports	8
Distress and Symptom Management Care Plan Reports	<u>ç</u>





Patient Report Outcomes (EPRO) Reports

EPRO reports give you detailed, measure specific data for patients who have submitted a patient survey which includes one or more variables associated with a specified measure. We offer 2 pre-defined, measure-specific reports or an option to select from a list of available measure in order to build an ad-hoc report of desired data. These reports are all <u>survey centric</u>, so a patient taking multiple surveys will appear multiple times, one row per survey. ePRO Reports do not include any data summaries.



Pre-Defined Measure Specific Reports

The **Distress Report** is a pre-defined report for the **NCCN Distress Thermometer** measure. This report includes survey information (Survey Name, Assigned Date and Submitted Date) and all measure information (Overall Distress, Practical Concerns, Physical Concerns, Emotional Concerns, Family Concerns, and Spiritual Concerns). Patient reported referrals requested, specialist they are currently working with, and their top concerns are also included in this report.





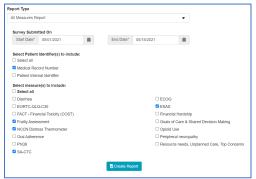


The **PhQ9 Report** includes survey information (Survey Name, Assigned Date and Submitted Date) and individual measure items as well as an **Overall Score**.

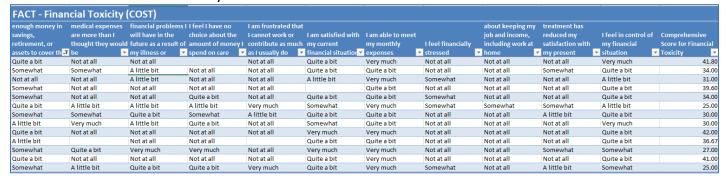
Little interest or pleasure in things	♂ Down, depressed or helpless	▼ Trouble sleeping	▼ Tired, low energy	Appetite problems	Feelings of failure	▼ Trouble concentrating	▼ Moving speaking slow or fidgety	Suicidal ideation	▼ Total Score ▼
Not at all	Not at all								0
Not at all	Not at all								o
Several days	More than half the days	Nearly every day	Nearly every day	Nearly every day	Not at all	Not at all	Not at all	Not at all	12
Not at all	Not at all								o
Not at all	Not at all								0
More than half the days	More than half the days	Not at all	Several days	Not at all	Not at all	Not at all	Not at all	Not at all	5
Not at all	Not at all								0
Not at all	Not at all								o
Not at all	Several days								1
Not at all	Not at all								o
Several days	Not at all								1
Not at all	Several days								1
Not at all	Several days								1
Not at all	Not at all								o
Not at all	Not at all								O
Not at all	Not at all								o
Not at all	Several days								1
Not at all	Not at all								o
Not at all	Not at all								0
Not at all	Not at all								o
Not at all	Not at all								0
Not at all	Not at all								o
Not at all	Not at all								0
Several days	Not at all								1
Several days	More than half the days	Several days	Nearly every day	Several days	Several days	Several days	Not at all	Not at all	10
Not at all	Not at all								o
Not at all	Not at all								0
Not at all	Not at all								0
Not at all	Not at all								0
Not at all	Several days								1

All Measures

The **All Measures** report offers the ability to select from a list of available measure in order to build an ad-hoc report of desired data. As measures are added to the Carevive library, they become available for export using this report.



Reports will always include survey details (Survey Name, Assigned Date and Submitted Date) as well as individual measure items and any **Scored** summaries or calculations associated with that measure.







Patient Monitoring Reports

The **Patient Monitoring** section of the Carevive **Reports** was developed to offer the ability to track patient engagement with PROmpt, ePRO survey completions and symptom alert trends and behaviors.



ePRO Survey Compliance Report

The ePRO compliance report offers information and insights into how compliant patients are being and how well patients are following through and completing ePRO surveys. This report is <u>survey centric</u>, so a patient taking multiple surveys will appear multiple times, one row per survey. It also includes information on all patients but can be filtered to focus on those enrolled in PROmpt for not.

The **Summary Tab** includes metrics, broken down by **PROmpt® enrollment status** and **Cancer Type**, and include **Surveys Count**, **Survey Compliance Rates** (how many surveys patients are completing out of how many they have been assigned), **Average Completion Rate** (how many questions within each survey patients are answering) and **Average time to complete** (time from survey assignment date to actual survey completion date). and are provided as overall, for the complete time range, as well as broken down by month.

PROmpt™ Enrollment Status	Diseasoir	Assistant Comment	Completed Comme	One and Common	Missed/Incompleted Surveys	Dealined Common	Tatal Common .	Compliance Box	A	Augusta Ones	Average Time to Complete
Enrolled	Diagnosis			7						Average Days to Open	
Enrolled	Acute Myeloid Leukemia		0			_		100%	94%		
Enrolled	Anal Carcinoma		0	1			_	100%	94%		
Enrolled	Breast		0			, ,		80%			
			1	1		-	_				
Enrolled	Gastric		0	0	-			33%	100%		
Enrollment Canceled			•								
Enrollment Canceled	None Selected				1					(
Never Enrolled			-		3					(0 days 0 hours 7 mins
Never Enrolled	Breast		*	7						(0 days 0 hours 7 mins
Never Enrolled	Cervical		-					0%			
Never Enrolled	Colorectal		-	0 (·	-	_	0%			
Never Enrolled	Endometrial (Uterine)			0 (, ,	_	0%			
Never Enrolled	Head & Neck: Oral		•	0 (1	0%			
Never Enrolled	None Selected		•	0 1				0%			
Never Enrolled	Ovarian (Epithelial & Fallopian Tube)		0	0)	0	2	0%			
Never Enrolled	Prostate		-					0%			
Withdrawn			0	0		. 0	1	0%			
Withdrawn	Breast		0	0 (:	. 0	1	0%			
TOTAL			3 1	4	31	0	55	26%			0 days 3 hours 35 mins
Mar-2021	▼ Diagnosis	▼ Assigned Surveys	▼ Completed Surveys	Opened Surveys	Missed/Incompleted Surveys	Declined Surveys	Total Surveys 💌	Compliance Rate	Average completion %	Average Days to Open	Average Time to Complete
Enrolled			0	3 (. 0	4	75%		(0 days 16 hours 23 mins
Enrolled	Anal Carcinoma		0	1	0	0	1	100%	4%		1 days 00 hours 16 mins
Enrolled	Breast		0	2	0	0	2	100%	83%		0 days 12 hours 26 mins
Enrolled	Gastric		0	0 1		. 0	1	0%			,
Never Enrolled			0	4	2	0	32	13%			0 days 0 hours 5 mins
Never Enrolled	Breast		0	4	1						0 days 0 hours 5 mins
Never Enrolled	Cervical		0	0				0%			
Never Enrolled	Colorectal							0%			
Never Enrolled	Endometrial (Uterine)			0		, ,	3	0%			
Never Enrolled	Head & Neck: Oral		•	0		· ·		0%			
Never Enrolled	None Selected		•					0%			
Never Enrolled	Ovarian (Epithelial & Fallopian Tube)		-	0				0%			
Never Enrolled	Prostate Prostate		-	0			2	0%			
Withdrawn	Prostate		-	0				0%			
			-	0		-					
Withdrawn	Breast		0	•				0%			
TOTAL			0	7	31	0	37	19%		(0 days 7 hours 04 mins
Apr-2021	▼ Diagnosis				Missed/Incompleted Surveys						Average Time to Complete
Enrolled			•	• '			_	100%		(
Enrolled	Acute Myeloid Leukemia			1 (100%	94%		
Never Enrolled					0	. 0	5	20%		(
Never Enrolled	Breast		0	1 (9	0	5	20%	62%		
TOTAL			0	2	0	0	6	33%		(0 days 0 hours 8 mins
May-2021	▼ Diagnosis	 Assigned Surveys 	▼ Completed Surveys ■ Co	Opened Surveys	Missed/Incompleted Surveys	Declined Surveys 💌	Total Surveys 💌			Average Days to Open	Average Time to Complete
Enrolled			2	3	1	0	6	60%		(0 days 0 hours 4 mins
Enrolled	Breast		1	2 (0	0	3	67%	75%	(0 days 0 hours 7 mins
Enrolled	Gastric		1	1	1	0	3	50%	100%		0 days 0 hours 0 mins
Enrollment Canceled			0	0	1	0	1				
Enrollment Canceled	None Selected		ol	ol :	1) 0	1				
Enrollment Canceled	None Selected		9	2	•		_	40%			
	None Selected Breast		1			0	5	40 %	27%		0 days 0 hours 9 mins





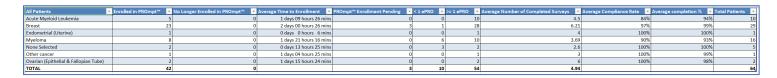
The **details tab**, gives you additional individual survey information, including data on how many reminders were sent to the patient, how long they took to complete the survey and how completely they answered the questions.

Overdue reminder notification date/time	Final reminder notification date/time	▼ Additional Notifications	▼ Survey Status	▼ Submitted Date	▼ Patient Declined	▼ Declined Reason	▼ Days to Open	▼ Time to Complete	▼ Completion %	▼ Who Took The Survey ▼
		No	Opened (auto saved))	No			0		
		No	Survey submitted	5/5/2021 10:18	AM No			0 0 days 0 hours	16 mins	26%
		No	Survey submitted	5/5/2021 9:58	AM No			0 0 days 0 hours	3 mins	28%
		No	Assigned		No					
		No	Assigned		No					
5/15/2021 9:01 AI	М	No	Opened (not saved)		No			0		
		No	Survey submitted	5/14/2021 12:41	PM No			0 0 days 0 hours	0 mins 1	00%
		No	Incomplete		No					
		No	Incomplete		No					
		No	Assigned		No					
		No	Survey submitted	5/13/2021 3:20	PM No			0 0 days 0 hours	10 mins 1	00%
		No	Survey submitted	5/13/2021 3:27	PM No			0 0 days 0 hours	3 mins	51% Patient (Myself)

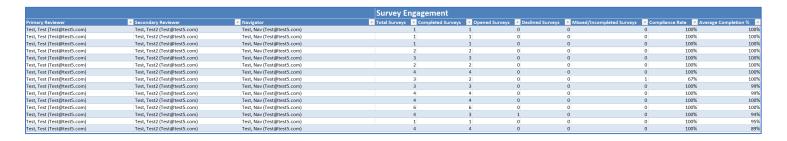
PROmpt® Patient Engagement Report

This report is specific for patients who have been invited to enroll in **Carevive PROmpt®** and will provide additional insightful information to help you understand the engagement level of your patients with Carevive PROmpt®. This report is <u>patient centric</u>, so each patient will only appear once.

The **Summary Tab** includes metrics, broken down by **Cancer Type**, such as **PROmpt Enrollment status**, **Average Number of Completed Surveys**, and **Compliance** and **Completion Rates**.



The **details tab** gives you patient specific information including their **current enrollment status**, who their clinical team is and details of their individual engagement (**total number surveys** completed or missed and their **individual compliance** and **completion rates**).







Alerts Report

The **Alerts Report** is specific to understanding the symptom experience of your patients and how alerts that were triggered in response to elevated symptom reports are being managed. The **Summary** tab of the **Alerts report** provides an overview by **Alert Type** and **Cancer Type**, broken down by severity.

Alert Types	Diagnosis	Severe *	Moderate 💌	Mild 💌	Present ×	Total Alerts 💌
Anxiety		3	6	0	0	9
Anxiety	Acute Myeloid Leukemia	1	1	0	0	2
Anxiety	Myeloma	1	5	0	0	6
Anxiety	Non-Hodgkin Lymphoma	1	0	0	0	1
Constipation		15	41	0	0	56
Constipation	Acute Myeloid Leukemia	3	10	0	0	13
Constipation	Breast	5	19	0	0	24
Constipation	Endometrial (Uterine)	0	1	0	0	1
Constipation	Myeloma	5	4	0	0	9
Constipation	None Selected	2	0	0	0	2
Constipation	Non-Hodgkin Lymphoma	0	1	0	0	1
Constipation	Other cancer	0	1	0	0	1
Constipation	Ovarian (Epithelial & Fallopian Tube)	0	5	0	0	5
Decreased Appetite		6	11	0	0	17
Decreased Appetite	Acute Myeloid Leukemia	0	1	0	0	1
Decreased Appetite	Breast	2	6	0	0	8
Decreased Appetite	Myeloma	0	3	0	0	3
Decreased Appetite	None Selected	2	0	0	0	2
Decreased Appetite	Ovarian (Epithelial & Fallopian Tube)	2	1	0	0	3
Depression/Sadness		1	1	0	0	2
Depression/Sadness	Acute Myeloid Leukemia	1	0	0	0	1
Depression/Sadness	Myeloma	0	1	0	0	1
Diarrhea		2	13	0	0	15
Diarrhea	Acute Myeloid Leukemia	0	1	0	0	1
Diarrhea	Breast	1	12	0	0	13
Diarrhea	None Selected	1	0	0	0	1
Dyspnea / Cough (SOB)		2	0	0	0	2
Dyspnea / Cough (SOB)	Breast	2	0	0	0	2
Fatigue		5	19	0	0	24
Fatigue	Acute Myeloid Leukemia	4	12	0	0	16
Fatigue	Chronic Lymphocytic Leukemia	1	0	0	0	1
Fatigue	Myeloma	0	7	0	0	7
Fever (100.5 F or higher)		0	0	0	6	6
Fever (100.5 F or higher)	Acute Myeloid Leukemia	0	0	0	1	1
Fever (100.5 F or higher)	Breast	0	0	0	3	3
Fever (100.5 F or higher)	None Selected	0	0	0	1	1
Fever (100.5 F or higher)	Ovarian (Epithelial & Fallopian Tube)	0	0	0	1	1

The **details** tab gives you specific information for individual Alert events, including the event date/time, severity and triggering ePRO as well as the **Recommended Actions** made by clinical users in response to the **Alert** and how long it took for the clinical user to respond.



Alert Resolution						
Recommended Action(s)	▼ Internal Notes	Patient Facing Notes	Acknowledged by	▼ Closed by	Acknowledgment On Time to Acknowledgment On	dgment 🔃 Is Published To PROmpt"
Continue current plan, follow up at next clinic visit		we are holding treatment and starting dexamethasone mouth rinse	Example, Doctor	Example, Doctor	4/15/2021 3:23	Yes
Continue current plan, follow up at next clinic visit;						
Increase fluid intake		Encouraged continue use of Zofran.	Example, Doctor	Example, Doctor	4/15/2021 1 Day, 7:20	Yes
		Continue treating the nausea with zofran, as you are doing. Let us know if it				
Increased monitoring/patient education		doesn't work for you at any point!	Example, Doctor	Example, Doctor	3/26/2021 2 Days	Yes
	Pt reports muscular pain in arms and legs. States it is					
	tolerable and she is taking Tylenol prn for the pain. She verb					
Continue current plan, follow up at next clinic visit	understanding.	Encouraged not take Tylenol while your wbc is low.	Example, Doctor	Example, Doctor	3/15/2021 2:17	Yes





Care Plan Delivery Reports

Care Plan Finalization reports give you summary data on number and type of care plans finalized, aswell as detailed data on the patients for whom the care plans have been finalized. We offer repots for Survivorship Care Plans, Treatment Care Plans and Distress and Symptom Management Care Plans.



Survivorship Care Planning Reports

In order to support compliance with COC accreditation needs as well as support survivorship care planning workflow and patient identification needs, we offer two variations of reports for Survivorship Care Planning. One for Care Plans that have been finalized and which can be used for compliance documentation, and one for patients who have been identified by our system as an upcoming need (i.e. due for a Survivorship Care Plan) and can be used for workflow planning and scheduling.

Each Survivorship Care Planning report also includes a **Report Glossary** to understand the criteria for SCP eligibility and how a patient is determined to be **due** or **overdue**.

Survivorship Care Plan Finalized Report

This report includes the standard date range filter as well as options to include **Clinical Variables** and/or include **Pending** patients. This report is <u>care plan centric</u>, so a patient with multiple finalized survivorship care plans will show up multiple times, one time for each care plan. The **Summary** tab of this report will include information for finalized survivorship care plans, broken down by month and cancer type.

All Patients	 Total Care Plans Finalize 	ed 🔻 F	inalized <6 months from EOT 🔻	Finalized >6 months from EOT 🔻	Not SCP Eligible 💌
Anal Carcinoma		2	0	2	0
Colorectal		1	0	1	0
Esophageal		1	0	1	0
Head & Neck: Larynx		1	0	0	1
Head & Neck: Oral		2	2	0	0
Rectal		1	1	0	0
Testicular		1	0	1	0
TOTAL		9	3	5	1
				ng the filter tool) the following cases e IV incurable cancers, cancers treat	
Dec-2020	▼ Total Care Plans Finalize	ed 🔻 F	inalized <6 months from EOT	Finalized >6 months from EOT	Not SCP Eligible ▼
Head & Neck: Larynx		1	0	0	1
Rectal		1	1	0	0
Month TOTAL		_			
WOULD TOTAL		2	1	0	1
Jan-2021	▼ Total Care Plans Finalize	2 ed ▼ F	inalized <6 months from EOT		Not SCP Eligible
	▼ Total Care Plans Finalize	2 ed ▼ F	inalized <6 months from EOT 0		Not SCP Eligible V
Jan-2021	▼ Total Care Plans Finalize	2 ed v F	inalized <6 months from EOT 0		Not SCP Eligible V
Jan-2021 Anal Carcinoma	▼ Total Care Plans Finalize	2 ed v F	Finalized <6 months from EOT 0 0 0 2		Not SCP Eligible V
Jan-2021 Anal Carcinoma Colorectal	▼ Total Care Plans Finalize	2 ed v F 1 1 2 4	Finalized <6 months from EOT 0 0 0 2 2 2		Not SCP Eligible 0 0 0 0
Jan-2021 Anal Carcinoma Colorectal Head & Neck: Oral	▼ Total Care Plans Finalize ▼ Total Care Plans Finalize	1 1 2 4	0 0 2 2	Finalized >6 months from EOT 1 1 0 2	Not SCP Eligible V
Jan-2021 Anal Carcinoma Colorectal Head & Neck: Oral Month TOTAL		1 1 2 4	0 0 2 2	Finalized >6 months from EOT 1 1 0 2	0 0 0
Jan-2021 Anal Carcinoma Colorectal Head & Neck: Oral Month TOTAL Feb-2021		1 1 2 4	0 0 2 2	Finalized >6 months from EOT 1 1 0 2	0 0 0
Jan-2021 Anal Carcinoma Colorectal Head & Neck: Oral Month TOTAL Feb-2021 Anal Carcinoma		1 1 2 4 4 F 1 1	0 0 2 2 2 2 2 2 5 inalized <6 months from EOT 0 0	Finalized >6 months from EOT 1 1 2 Finalized >6 months from EOT 2 Finalized >6 months from EOT 1	0 0
Jan-2021 Anal Carcinoma Colorectal Head & Neck: Oral Month TOTAL Feb-2021 Anal Carcinoma Month TOTAL	▼ Total Care Plans Finalize	1 1 2 4 4 F 1 1	0 0 2 2 2 2 2 2 5 inalized <6 months from EOT 0 0	Finalized >6 months from EOT 1 1 2 Finalized >6 months from EOT 2 Finalized >6 months from EOT 1	0 0 0 0 0 0 0 0 0 0 0 0 0 0 0 0 0 0 0
Jan-2021 Anal Carcinoma Colorectal Head & Neck: Oral Month TOTAL Feb-2021 Anal Carcinoma Month TOTAL Mar-2021	▼ Total Care Plans Finalize	1 1 2 4 4 F 1 1	0 0 2 2 2 2 2 2 5 inalized <6 months from EOT 0 0	Finalized >6 months from EOT 1 1 2 Finalized >6 months from EOT 2 Finalized >6 months from EOT 1	0 0 0 0 0 0 0 0 0 0 0 0 0 0 0 0 0 0 0





Details will also include patient level information for Survivorship Care Planning Milestones (i.e. **Survivorship Start Date**, **Overdue Date**, **Care Plan Finalized Date** and **Care Planning Status**) and details on the care team members that **Finalized** and **Authorized** each care plan.

Survivorship Start Date S	urvivorship Care Plan Overdue Date 🛭 💌 Survivorsh	ip Care Plan Finalized Date 🔽 Care Plan Status	▼ Finalized By	▼ Finalized At ▼	Authorized By	▼ PROmpt™ Publicatio	n 💌 Read Status 💌
9/25/2020	3/24/2021	3/31/2021 10:06 AM Finalized >6 months from EOT	Test, Test (Test@test5.com)	UAB	Test, Test72 (Test@test72.com)	Yes	Yes
4/1/2016	10/1/2016	3/9/2021 12:37 PM Finalized >6 months from EOT	Test, Test (Test@test5.com)	UAB	Test, Test72 (Test@test72.com)	Yes	Yes
8/6/2020	2/5/2021	2/26/2021 11:33 AM Finalized >6 months from EOT	Test, Test (Test@test5.com)	UAB	Test, Test72 (Test@test72.com)	N/A	N/A
1/1/2021	7/1/2021	1/28/2021 9:46 AM Finalized <6 months from EOT	Test, Test (Test@test5.com)	UAB	Test, Test72 (Test@test72.com)	N/A	N/A
6/9/2020	12/8/2020	1/27/2021 4:38 PM Finalized >6 months from EOT	Test, Test (Test@test5.com)	UAB	Test, Test72 (Test@test72.com)	Yes	No
7/3/2020	1/2/2021	1/27/2021 3:59 PM Finalized >6 months from EOT	Test, Test (Test@test5.com)	UAB	Test, Test72 (Test@test72.com)	Yes	Yes
1/1/2021	7/1/2021	1/6/2021 8:35 AM Finalized <6 months from EOT	Test, Test (Test@test5.com)	UAB	Test, Test72 (Test@test72.com)	N/A	N/A
10/8/2020	4/7/2021	12/8/2020 11:33 AM Finalized <6 months from EOT	Test, Test (Test@test5.com)	UAB	Test, Test72 (Test@test72.com)	N/A	N/A
		12/8/2020 10:18 AM Not SCP Eligible	Test, Test (Test@test5.com)	UAB	Test, Test72 (Test@test72.com)	Yes	No

Including **Clinical Variables** will add in all Diagnosis, Treatment, Recommended Referrals and Familial Risk Assessment details for the same list of patients, within the details tab.

Opting to include **Pending** patients will add an additional column to the **Summary** tab and an additional **Pending** tab to the report. **Pending patients** are patients who have been identified as currently either **due** or **overdue** during the time frame you specified in the date range filter but for whom a Survivorship Care Plan has never been finalized.

Upcoming Survivorship Care Plan Report

Similar to the **Pending** patients, patients in the **Upcoming Survivorship Care Planning** report are those that have not yet had a survivorship care plan created for them but have been identified as approaching the time in which they would become **due** for a Survivorship Care Plan.

Treatment Care Planning Reports

Treatment Care Planning report offers information on the utilization and adoption of the treatment care planning process and can also be used as documentation for compliance with programs such as OCM. This report is <u>care plan centric</u>, so a patient with multiple finalized treatment care plans will show up multiple times, one time for each care plan.

This report includes the standard date range filter as well as options to include **Clinical Variables** and/or include **ePRO variable** and/or include **Pending**. The **Summary** tab of this report will include information for finalized treatment care plans, broken down by month and cancer type.

Mar-2021	¥	Total Care Plans Finalized	¥
Anal Carcinoma			1
Bladder			3
Breast			16
Cervical			2
Colorectal			6
Endometrial (Uterine)			3
Esophageal			2
Hepatobiliary			1
Kidney			2
Liver			8
Lung			12
Neuroendocrine Tumors			2
None Selected			1
Non-Hodgkin Lymphoma			1
Non-Small Cell Lung Cancer			3
Other cancer			2
Ovarian (Epithelial & Fallopian Tube)			9
Pancreatic			4
Prostate			7
Rectal			1
Skin			1
Small Cell Lung Cancer			2
Testicular			2
Unknown Primary			2
Month TOTAL			93

Apr-2021	¥	Total Care Plans Finalized	¥
Anal Carcinoma			1
Bladder			_2
Breast			5
Cervical			7
Colorectal			5
Endometrial (Uterine)			17
Esophageal			2
Gastric			1
Head & Neck			3
Head & Neck: Oral			3
Hepatobiliary			1
Hodgkin Lymphoma			1
Kidney			3
Liver			6
Lung			3
Neuroendocrine Tumors			- 2
None Selected			5
Non-Hodgkin Lymphoma			6
Non-Small Cell Lung Cancer			4
Other cancer			4
Ovarian (Epithelial & Fallopian Tube)			15
Pancreatic			4
Prostate			6
Rectal			8
Small Cell Lung Cancer			5
Soft Tissue Sarcoma			2
Unknown Primary			- 2
Month TOTAL			123

May-2021	Ŧ	Total Care Plans Finalized	¥
Bladder			1
Breast			5
Colorectal			1
Head & Neck: Larynx			1
Head & Neck: Pharynx			1
Kidney			3
Liver			2
Lung			4
Melanoma			1
Neuroendocrine Tumors			1
Non-Small Cell Lung Cancer			4
Other cancer			5
Ovarian (Epithelial & Fallopian Tube)			5
Pancreatic			3
Prostate			4
Month TOTAL			41





Including **Clinical Variables** will add in all Diagnosis, Treatment, Recommended Referrals and Familial Risk Assessment details for the same list of patients, within the details tab. Including **ePRO Variables** will include additional detail level information for any patient reported treatment planning variables (if the patient answered any prior to care plan finalization).

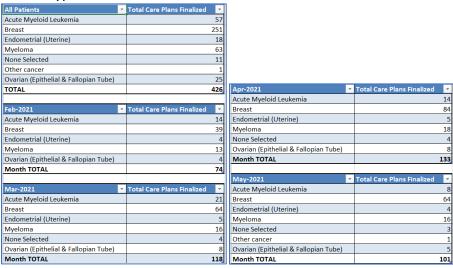
Treatment planning ePRO variables include patient reported Goals of Care, Understanding of Illness, Shared Decision Making, ECOG Performance Status, Overall Distress, Pain, PhQ9 individual items and overall score as well as tobacco use, fertility concerns and Top Concerns.

Opting to include **Pending** patients will add an additional **Pending** tab to the report. **Pending patients** are patients who have answers treatment planning ePRO questions but for whom a Treatment Care Plan has never been finalized.

Distress and Symptom Management Care Plan Reports

This report will give you summary counts and individual patient details on patients for whom a **Distress and Symptom Management Care Plan** has been finalized. The Distress and Symptom Management Care Plan Finalized Report includes an option to include **ePRO variables**.

This report is <u>care plan centric</u>, so a patient with multiple finalized DSM care plans will show up multiple times, one time for each care plan. The **summary** for this report will show number of finalized care plans, broken down by month and cancer type.



The details of this report include Care Plan details for when it was finalized and if it was an autogenerated self-management plan or not. Including **ePRO Variables** will include additional detail level information for any patient reported symptoms management variables (if the patient answered any prior to care plan finalization) including NCCN Distress Thermometer and Concerns, Goals of Care, ESAS Scores, Opioid usage, Diarrhea frequency, ECOG, Peripheral Neuropathy, Resource needs, Interim Care and Top Concerns.